



Doors | Panels | Benchtops | Laminates



#### **PORTFOLIO** contents

introduction	03
kitchen	13
bathroom	29
study	35
custom joinery & entertainment	41
wardrobe	47
alfresco	53
laundry	59

EVOLUTION range	65
CREATEC ultra high gloss	66
VENETTE pure matt	67
RAVINE embossed wood grain	68
LEGATO super matt	69
ULTRAGLAZE range	71
XENOLITH premium solid core	75
BENCHTOPS & laminate	79
MELAMINE doors & panels	87
THERMOLAMINATED doors & panels	97
ALUMINIUM framed doors	115
ALFRESCO range	119
COMMERCIAL range	123
ARCHITECTURAL range	131

THERMOLAMINATED Casino doors and Guilford drawers in Cinder Matt. Shelving in RAVINE Sepia Oak.



# proudly **AUSTRALIAN**

**polytec** is an Australian marketer, innovator and reliable distributor of decorative surface products that are uncompromising in quality, visually aesthetic, tactile, hard-wearing and excellent value.

Through its manufacturing division, **polytec** leads the way in its commitment to Australian manufacturing and in the development of decorative panels and components for joinery applications in kitchens, living areas, bathrooms, laundries, wardrobes, home offices, furniture and commercial spaces.

Doors and panels in **CREATEC** Cavia Lini. Shelving in **MELAMINE** Black Wenge Matt.



# a comprehensive **PALETTE**

With 30 years experience, polytec is the fastest growing brand in the decorative surfaces category.

Forever the creative thinker, **polytec** invests in pioneering new product and range developments to equip cabinet makers, architects, designers and consumers alike with a palette that's contemporary, forward-looking and comprehensive.

A collection of locally made and globally curated materials for horizontal and vertical surfaces provides the option of applying a consistent design appearance throughout a project, inserting highlight elements, or selecting materials that are designed to unite & compliment.

Hallway console in MELAMINE Natural Oak Matt. Vertical screening in LAMINATE Bottega Oak Woodmatt. Entertainment unit in MELAMINE Bottega Oak Woodmat with doors in MELAMINE Natural Oak Matt.

**polytec** company owned fleet consisting of over 150 vehicles. Somersby Press Line 6.



#### inspiring CREATIVE SPACES

**polytec** works closely with the market to ensure products meet project requirements and exceed customer expectations.

Committed to innovation, **polytec** decorative surfaces provide the medium for crafting thoroughly considered designs with a point of difference.

Whether it's a high-tech combination of timber structure with incredible colour depth and clarity, timeless neutrals, natural stone patterns, a choice of more than 150 laminates offering affordable luxury, ultra high-gloss, matt, true to touch timber finishes, stone and concrete-like materials – the **polytec** palette paves the way for memorable and remarkable design possibilities.

Shelving, Doors, drawers, and bar panels in **RAVINE** Natural Oak. Overhead cupboard doors in **MELAMINE** Classic White Matt.















# committed to **OUALITY**

At the forefront of technology, **polytec** products are manufactured with the most technologically advanced and computer integrated manufacturing systems.

A committed, skilled and passionate workforce delivers excellence in craftsmanship and customer service on all platforms in producing materials that meld attention to detail, beautiful finishes and durability.

We take pride in offering products that are cutting-edge in quality, aesthetics and performance, relevant to the full-spectrum of project types and bringing them to market at an accessible price point.

Doors and panels in **MELAMINE** Alabaster Sheen. Overhead cupboard doors in **RAVINE** Sepia Oak.

Somersby Press Line 4. Somersby Storage Facility.





#### **ENVIRONMENTALLY** aligned

On a daily basis, **polytec** strives to foster an eco-friendly and sustainable environment that minimises our environmental footprint. Making products that are long-lasting and low-maintenance is central to that.

**polytec** products are manufactured from managed and renewable plantation pine and on request can be purchased as Responsible Wood chain of custody certified. All **polytec** products are manufactured from E0 or E1 CUSTOMwood MDF and CUSTOMpine particleboard.

Waste is managed responsibly through recycling programs encompassing aluminium and metals and used oils, while timber waste is recycled back into energy. We subscribe to local government environmental initiatives and voluntary audits as well as our own internal Energy and Carbon Management Policy (ECM), which aligns with the Australian Government's Energy Efficiency Opportunities (EEO) program.



Routed wall panels in COMPACT laminate Natural Oak Matt.



## KITCHEN

As the focal point of everyday life, kitchens require materials that are practical, robust and a pleasure to be around.

polytec has all bases covered with an array of solutions in all decorative surface product sectors including: BENCHTOPS & laminate, THERMOLAMINATED doors & panels, MELAMINE doors & panels, the EVOLUTION range, ALUMINIUM framed doors, ULTRAGLAZE doors & panels range and the new Woodmatt and Matera ranges.

**polytec's** diversity of colours, finishes and prints from ranges that are designed to work together, paves the way for highly original and bespoke kitchen designs.

A striking combination is the teaming of **polytec**'s new Matera range of benchtops with solid colour **polytec** doors in Matt or Sheen finishes or the latest trends offered in Melamine Woodmatt, Legato super matt or Ravine embossed wood grain finishes.


Doors and panels in MELAMINE Prime Oak Woodmatt.

Overhead cupboard doors, drawers and panels in LEGATO Bone White.



0

0



EVOLUTION range LEGATO super matt Bone White



Doors and drawers in **MELAMINE** Bottega Oak Woodmatt. Benchtop and shelving in **LAMINATE** Natural Oak Matt.

0



EVOLUTION range RAVINE embossed wood grain Sepia Oak

THERMOLAMINATED Cinder Matt





Doors, drawers and bar panels in **MELAMINE** Strata Grey Sheen. Overhead cupboard doors in **MELAMINE** Natural Oak Matt.



BENCHTOPS & laminate Argento Stone Gloss

MELAMINE doors & panels Casentino Beech Woodmatt





EVOLUTION range RAVINE embossed wood grain Natural Oak

MELAMINE doors & panels Cinder Matt



## BATHROOM

polytec's curated range of nature inspired colours and patterns helps to create the ultimate bathroom retreat with benchtops solutions for bathroom vanities and a host of door and panel options for storage units.

Fusing aesthetics and performance, **polytec**'s Benchtops range offers an exceptional palette of over 150 natural stone prints and solid colours in addition to the Ravine and Woodmatt natural touch timber laminate range.

polytec's Benchtops are conveniently offered in a wide choice of thicknesses and edge profiles.A new addition to the portfolio is the new Matera range of soft-to-touch smooth matt laminates.

**polytec** decorative products present an opportunity to continue a material harmony throughout a home or to make a splash with a totally different approach.









## STUDY

**polytec**'s accomplished range of products are the perfect combination of aesthetics and performance required for designing your study. Whether you have the space for a large study room or just a small study nook off to the side of your kitchen, there is no denying this space needs to be the perfect balance between style and function.

Creating a comfortable and inviting, nature inspired surrounding has never been easier with the **polytec** Ravine and Woodmatt embossed wood grain ranges. The natural touch timber surface brings warmth and a sense of ease to your surroundings.

Supporting different styles to flourish through a more neutral palette, the vast spectrum of Melamine and Laminate ranges cater to all design needs allowing each space to be personalised through added décor.





Drawers in **MELAMINE** Black Wenge Matt. Desktop in **LAMINATE** Black Wenge Matt.





MELAMINE and LAMINATE Black Wenge Matt



# custom joinery & ENTERTAINMENT

At the forefront of luxury and practicality built-in and custom joinery is fast becoming one of the most fundamental design considerations for today's home owner.

Based around individual style and taste, bespoke joinery must be able to cater to very specific design needs. **polytec**'s versatile palette has been established to be complimentary across all ranges allowing for an abundance of design possibilities and the ability to create unity and a sense of belonging throughout each living space.

The superior durability of **polytec** products ensures that your custom joinery will outlast the life of your accessories. Resistant to the everyday knocks and bumps of a busy household, **polytec** surfaces provide a peace of mind that your custom joinery will remain a masterpiece for years to come and will add the perfect finishing touch to your home décor.









## WARDROBE

A wardrobe has the potential to be a design statement that's on par with global trends or an unimposing fit-out element that disappears into a space.

**polytec** is a one-stop-shop for beautifully crafted Wardrobe doors that stand out in quality, colour range, choice of styles and surface finishes.

Allowing different styles and budgets to be expressed, **polytec**'s Wardrobe range comprises: Melamine board, Aluminium framed glass doors and the Evolution range.

Hard-working, durable Melamine board offers exciting new design treatments with the addition of timberprints.

The Evolution range houses **polytec**'s leading and most innovative ranges; Legato, Ravine, Createc and the new Venette pure matt range.

As one of the closest materials to timber in visual appearance - the Ravine Wardrobe range adds elegance, warmth and a crafted quality that transforms walk-in robes into a destination.

The Aluminium range of wardrobe doors are inserted with laminated, scratch resistant, safety glass and provide a long lasting and visually light solution.

Designed to be complementary, **polytec**'s Wardrobe range reflects the growing trend towards cabinetry that's stylistically cohesive throughout an interior. The ambience created is one that has a heightened sense of space and luxe.

Wardrobe in **MELAMINE** Antico Oak Woodmatt. Bevel Edge drawers in **MELAMINE** Antico Oak Woodmatt.

Wardrobe in MELAMINE Antico Oak Woodmatt. Bevel Edge drawers in MELAMINE Antico Oak Woodmatt.



BENCHTOPS & laminate Emperor Stone Smooth

-

MELAMINE doors & panels Antico Oak Woodmatt





### ALFRESCO

Creating the perfect outdoor living area is quickly becoming a necessity amongst Australian home owners.

Whether you have a large or small outdoor space, it is essential to consider the materials that will resonate with the overall property aesthetics. **polytec**'s Alfresco door range has been cleverly conceived for built-in, outdoor kitchen cabinetry situated in undercover areas. Whether the outdoor kitchen is an extension to the main cooking hub or an additional self-contained culinary centre in its own right, **polytec**'s Alfresco door range introduces an avant-garde concept.

Fusing the gap between your alfresco kitchen and your indoor masterpiece is extremely simple with the extensive colour range of Compact Laminates curated to complement the **polytec** Melamine and Benchtop Laminate ranges.









## LAUNDRY

No longer a design afterthought, the laundry is enjoying a new lease on life with the help of **polytec**'s extensive benchtop and door ranges. Creating the perfect laundry space starts with efficiency and practicality. This includes the right appliances, the right surface space and plenty of storage.

Match your laundry colour palette with the rest of your home, a cohesive theme throughout unifies even the smallest of spaces. **polytec**'s Benchtops & Laminate, Melamine doors & panels and Thermolaminated doors & panels ranges are designed to work together and be complimentary across all aspects of home joinery.

**polytec**'s range of moisture resistant products are the perfect choice when selecting your laundry joinery. Being a space that deals with a lot of moisture and heat, you need to be certain that the products used can withstand the everyday use of a busy laundry and **polytec**'s range of doors, panels and benchtops will give you that peace of mind.


Doors in MELAMINE Classic White Sheen.

Doors in MELAMINE Classic White Sheen.



Doors in MELAMINE Natural Oak Matt.

- 10





1000 THERMOLAMINATED Guilford overhead doors in Greige Matt.





#### **EVOLUTION**

#### range

Style the surfaces of your kitchen with the latest global trends using **polytec**'s extensive Evolution range. Blend unique textures, tones and finishes to achieve a contemporary look.

Mix warm colours with cool accents, and matt surfaces with a glossy finish. Choosing from the Evolution range enables you to achieve a truly leading edge kitchen design.

Today's kitchen is about individual style and taste. Tall cupboards featuring timber grains or silky finishes that stretch from floor to ceiling provide the perfect backdrop for your choice of ultra glossy or matt doors and drawers.

The Evolution range is a collection of **polytec**'s leading and most innovative ranges - Legato, Ravine, Createc and **polytec**'s newest innovation, Venette. Designed to be complementary, these ranges allow you to infuse your kitchen with the latest colours and finishes.

**polytec**'s Legato range features a super matt, non reflective finish. This subtle, understated look is imbued with lighter, timber tones and delivers a fresh, refined presence.

**polytec**'s Ravine range showcases the best natural touch timber surface lightly coloured with warm and inviting shades.

**polytec**'s Createc range allows your kitchen to shine. Its ultra high gloss surface delivers sharp lines and a polished, sophisticated finish.

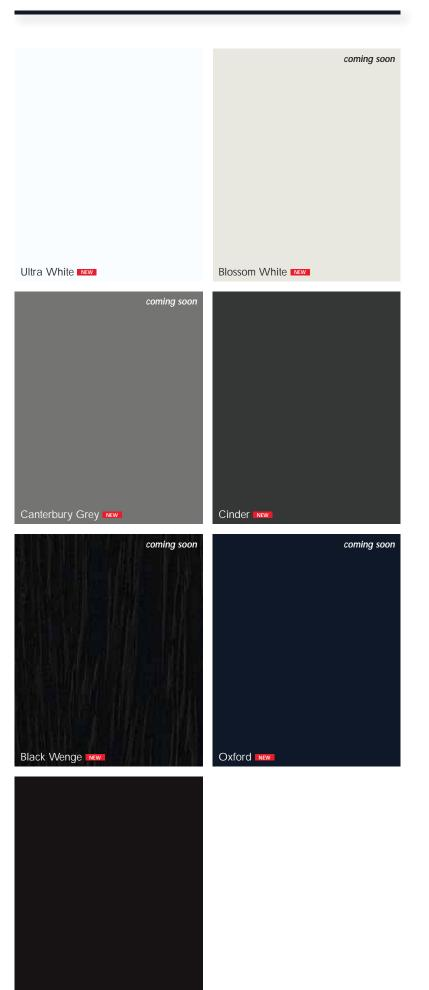
**polytec**'s Venette promises an unrivaled anti-fingerprint technology in the purest matt form. The silky smooth finish of Venette creates an inviting and pleasant touch experience, whilst the pure matt surface assures low light reflection, reducing the need for constant care and cleaning.

Blend your choices to capture the latest design trends and style your ideal kitchen.


Doors, drawers and panels in **RAVINE** Natural Oak. Overhead cupboard doors in **MELAMINE** Classic White Matt.




#### **NEW VENETTE** pure matt doors & panels



Black NEW



W denotes available in WARDROBE range





Darker colours will show superficial wear and tear more readily than lighter coloured surfaces and require more care and maintenance.

69



# ULTRAGLAZE


# doors & panels

Inspired by top design houses, **polytec**'s Ultraglaze doors & panels offer interior designers and architects a new dimension in creating kitchens and rooms of breathtaking beauty.

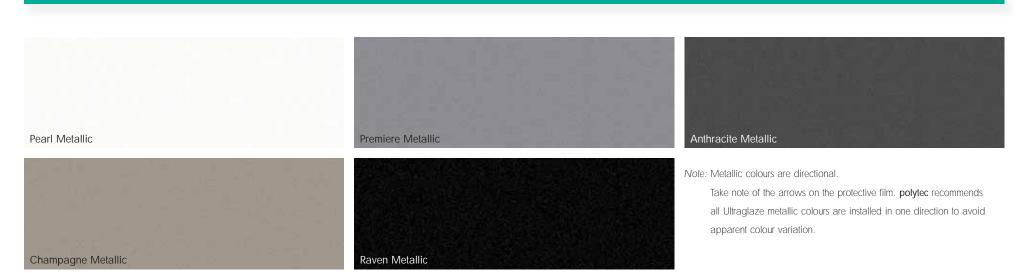
With the introduction of Ultraglaze Ultra Matt finish, you can reap the benefits of the original product while maintaining style and modernity. Ultra Matt allows depth and class with a pleasant aesthetic appeal, and can be used on its own or in conjunction with Gloss, which captures the light and surrounding reflections.

Incorporating Gloss and Ultra Matt finishes into your décor is the perfect way to add visual interest to a pared-back neutral palette. Couple Ultraglaze Gloss alongside Ultraglaze Ultra Matt to create the perfect balance of contrast. Alternatively match Ultraglaze with Ravine embossed wood grain features to add warmth and soften a sleek scheme.

Ultraglaze provides contemporary lines that are enhanced when combined with the sleek Shadowline door or matching edge finish. With an unsurpassed Gloss and Ultra Matt level, the result is stunning to say the least.



# ULTRAGLAZE Gloss metallic range



# ULTRAGLAZE Ultramatt range







# XENOLITH

# premium solid core

**polytec**'s innovation continues with the newest release of Xenolith, a premium solid core product which can be used in various high-traffic applications.

Xenolith is a 15mm premium coloured core high pressure laminate, available for both vertical and horizontal applications. The unique coloured core allows for exposed ends with no join lines caused by a laminated edge, matching the colour of choice. This premium product is available in numerous benchtop profiles, the matching core providing an aesthetically pleasing design.

Xenolith is available in 3660mm x 1830mm full sheets, and made-to-order benchtops with the colours options of Calacutta D'oro, Calacutta Grey and Grey Cement.

Reception counter in XENOLITH Calacutta Grey Smooth. Wall paneling STECCAWOOD Black Woodmatt. Kick boards in LAMINATE Brushed Aluminium.












-

rricot plyndert ople plynder	5.10 3.70	pischiner scice blackforest torte	35.70	artisan high top	43



# **BENCHTOPS**

# & laminate

With more than 150 realistic stone structures, wood grains and neutral solid colours, polytec's innovative Benchtops range is peerless.

The recent addition of 15 new Woodmatt laminates, match the perception of authentic timber in both look and feel. Also new to polytec is the Matera range, a soft smooth matt laminate which feels like honed stone - marble, travertine and cement. With the benefits of easy cleaning along with being less prone to finger prints and scuff marks, Matera is the next step to improving laminate finishes in Australia.


In keeping with current kitchen trends, polytec's complete array of stone structures and wood grain Benchtops are represented with precision, true to natural materials in colour, clarity and depth, demonstrating **polytec**'s investment in state-of-the-art manufacturing technologies.

Furnishing designers and customers with the finest toolkit enabling maximum design flexibility, polytec Benchtops are offered in three thicknesses and eight different profiles. Combining **polytec** Benchtops & Laminate range with **polytec**'s extensive door range in a kitchen that's stylistically individual, functional and affordable.

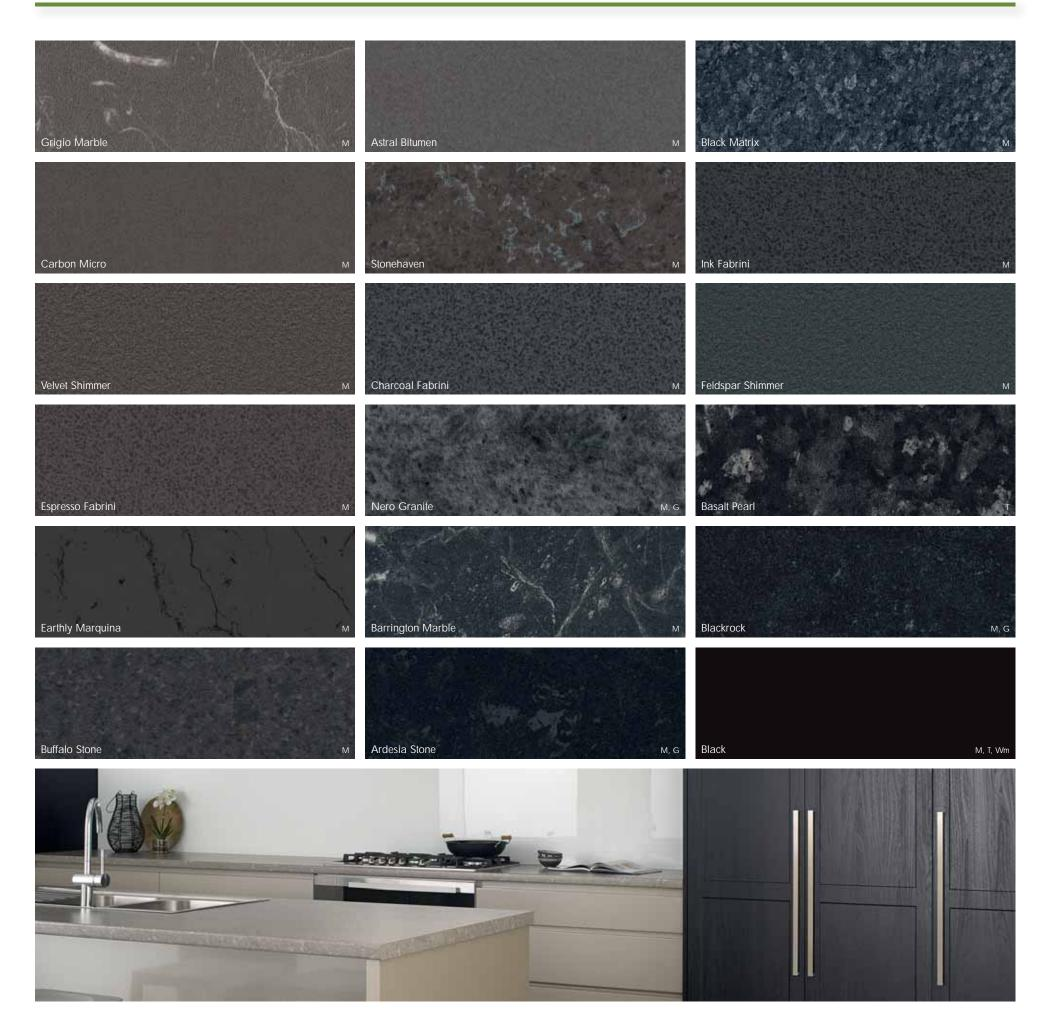
Benchtop in LAMINATE Calacutta D'oro Matera. Bar panels in RAVINE Notaio Walnut and LAMINATE Athena Stone Matera. Stools in RAVINE Distressed Wood with contrasting black edge.



# BENCHTOPS & laminate Smooth range



### BENCHTOPS & laminate



Darker colours will show superficial wear and tear more readily than lighter coloured surfaces and require more care and maintenance.





TAXABLE PROPERTY.





## BENCHTOPS & laminate

Designer White T	Snow Fabrini M	Pearl Fabrini M
Polar White M	Aspen Stone M, G	Purastone M
Classic White M, T, G	Sanctuary	Crema Marfil M
Buller Stone M	Alpine Mist M	Sorrell Terrazzo M
Chambord M, G	Soapstone	French Stone M
Carrara M	Norfolk Terrazzo M	Sandstone M-
Blanco Marquina M, G	lron Stone M	
Argento Stone M, G	Stonehenge M	





# MELAMINE

# doors & panels

Kitchen cupboard doors and panels often cover the largest surface in your kitchen. To give your kitchen distinctive character, our Melamine range offers an extensive variety of colour and decorative finish options, including Texture, Matt, Ashgrain, Finegrain, Sheen and the new Woodmatt range.

Add interest and style by mixing options from **polytec**'s colour palette with Melamine surface finishes.

**polytec**'s Melamine doors and panels deliver a quality appearance while retaining the practicality essential for the kitchen environment. Melamine doors and panels are durable, hygienic and made from low maintenance materials. Cleaning is generally as simple as wiping down the surface with warm, soapy water.

**polytec** makes it easy to continue your style throughout your home. Melamine doors and panels can be used in other joinery applications, from TV cabinets to bathroom vanities. Our range will complement and enhance any interior décor and allow the look you choose to flow from one room to another.

The new Woodmatt finish from **polytec** offers a subtle woodgrain embossing with an overall matt surface to look and feel like a true veneer, setting a benchmark in Australian made door and panel manufacturing.

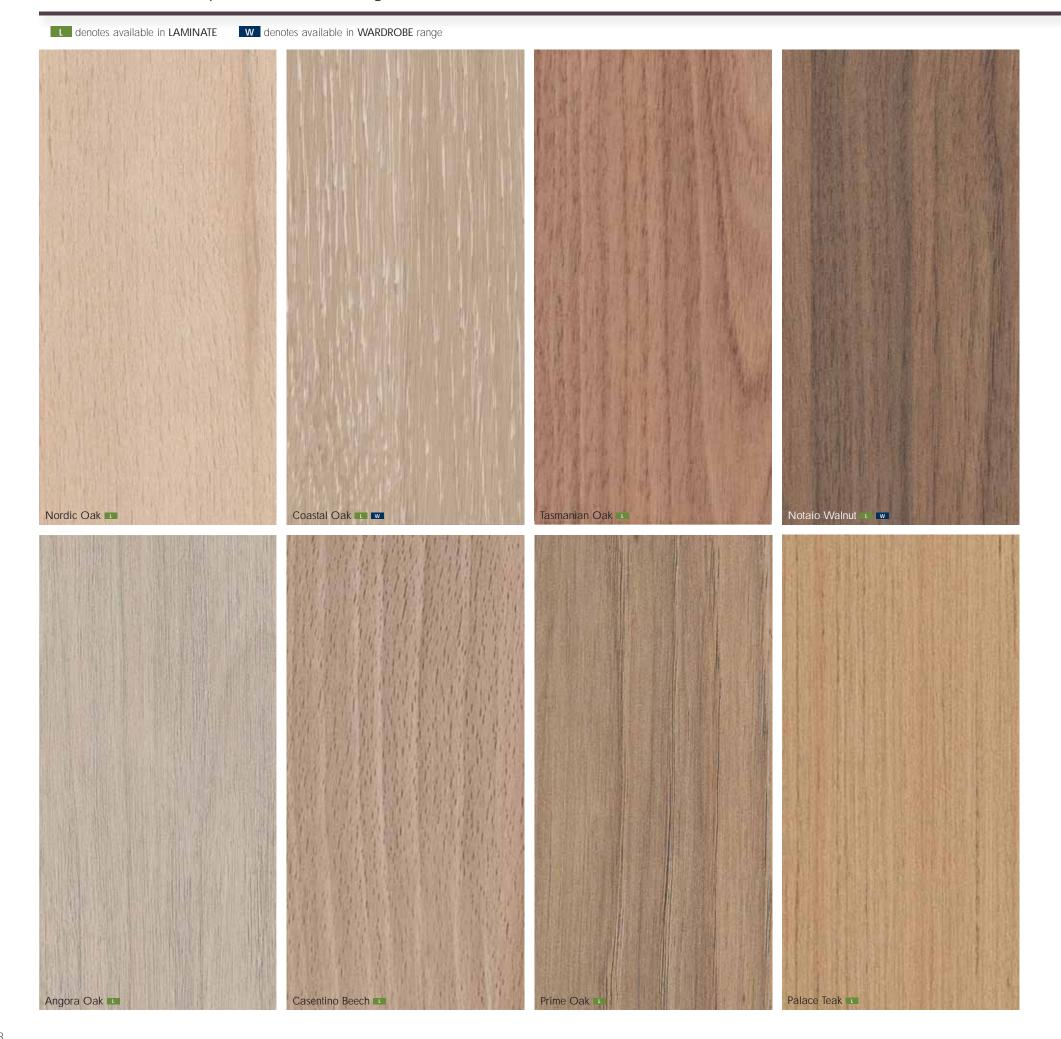
**polytec** are market leaders in the manufacture of glossy surfaces. Our Sheen range combines a smooth stunning finish with a medium level of gloss and an affordable price tag.

Choose the Matt finish for a fine textured surface and the Texture finish to achieve a traditional medium textured surface. Mix and match your favourites to introduce modern colours with unique finishes to your kitchen design.

**polytec** Melamine doors and panels are Australian made and come with a 7 year warranty, giving you peace of mind.


Overhead cupboard doors in **MELAMINE** Jamaican Walnut Matt. Doors and drawers in **RAVINE** Black Wenge.

# MELAMINE doors & panels Woodmatt range

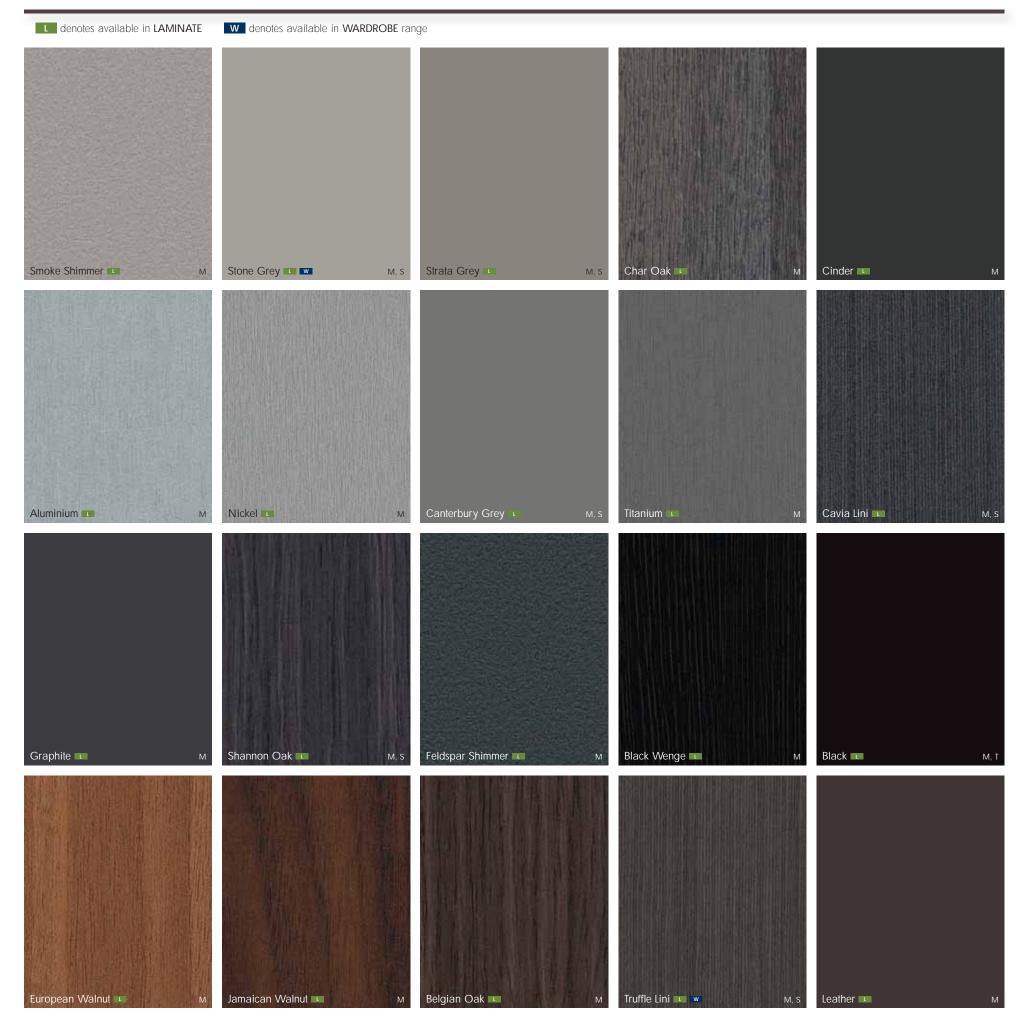




### MELAMINE doors & panels







Darker colours will show superficial wear and tear more readily than lighter coloured surfaces and require more care and maintenance.


## **NEW MELAMINE** Metallic Leaf range






### MELAMINE Ashgrain range

**MELAMINE** Finegrain range



Darker colours will show superficial wear and tear more readily than lighter coloured surfaces and require more care and maintenance.



### Square Edge doors

The Square Edge Melamine door is manufactured with 1mm matching edgetape providing a The Bevel Edge door profile provides a sleek, seamless minimalistic appearance without the contemporary look with outstanding long lasting quality.



### Avellino doors

Doors and wall panels in MELAMINE Estella Oak Woodmatt.

The Avellino door profile is a multi-piece door consisting of two vertical side rails and a The Aluminium Finger Pull profile features a 'J' shaped handle recessed along the edge of the horizontal centre panel, available in the Woodmatt range

### Aluminium Finger Pull doors

door creating a streamlined handless appearance. Aluminium Finger Pull can be selected in either sleek Satin Aluminium, or the bold new Black Anodised finish.

need for handle hardware.



# THERMOLAMINATED

# doors & panels

**polytec**'s beautifully crafted range of Thermolaminated doors & panels will add character to your home. From sleek, contemporary minimalistic designs to the more traditional look of country style doors, **polytec** can supply a style that will complement your kitchen.

Thermolaminated doors & panels are made from profiled moisture resistant MDF, constructed with a durable and decorative surface on the face and edges. The result is a stylish, fully profiled door. Its thermoformed surface makes it resistant to the usual knocks and bumps of a busy household, ensuring your kitchen will remain a showpiece for years to come.

Thermolaminated doors & panels are available in a range of colours, profiles and surface finish options. Our stunning Gloss finish is available in both solid and metallic colours, which are a classic feature in today's modern kitchen. Thermolaminated doors have matching melamine backs, excluding the Studio Range. This feature enhances the natural and realistic look of the design. All surfaces are non-porous and easy to clean, and so will retain their beauty, providing years of trouble free service.

Stylish, functional and simple, Thermolaminated doors & panels are suitable for any internal joinery application including vanities, wardrobes, custom built furniture, storage units and laundry cupboards.

Using the highest grade materials, and ultra modern technology **polytec** products are exceptional in design and durability.

All polytec manufactured doors come with a 7 year limited warranty, giving you peace of mind.

THERMOLAMINATED Cammeray doors in Black Natura with Bronte recessed handles. THERMOLAMINATED Guilford overhead doors in Greige Matt.

Ultra White	G, M, T	Alabaster	G, M, T	New Antique White	G, T	Antique	G, M, T	Cappucino	T	Mountain Pepper	G, M
Designer White	τ	Porcelain	G, M	Greige	G, M	Snowgum	G, M		G, M	Caraway	G
Classic White	G, M, T, A	Café Cream	G, M	Malt	G, T	Strata Grey	G, M	Canterbury Grey	G		
Blossom White	G	Amaro	G, M	Stone Grey	G, M	Cinder	М	Black	Μ		





## **Profile Doors**

polytec is the market leader when it comes to innovative door products. With the largest range of profiles and finishes, you can select a style that will complement your project.

Available in Thermolaminated doors or Cut & Rout doors ready for painting, there is a design that will suit your needs.

polytec do not recommend the use of Thermolaminated products in a sliding or non-fixed application (hinged) unless the use of a mechanical stabilising system is fit.

### Styles & Thicknesses

Profile doors and panels are manufactured using 18mm/21mm machine grade moisture resistant medium density EO fibreboard.







Style 2 Soft Profile Example: Yass Available in 18mm/21mm Available in 18mm/21mm Available in 18mm/21mm Available in 18mm/21mm Available in 21mm

Style 3 Sharp Profile Example: Sofia



Style 4

Detailed Profile

Example: Brooklyn



Style 5 Detailed Profile Example: Keimbah

### Recessed Handles

Your doors can ultimately be fitted with your choice of handles but if you are after that stylish, functional and contemporary look, **polytec** offer a selection of integrated finger grip designs. Refer to page 110 for Thermolaminated options or page 111 for Cut & Rout.

Bronte	Kingsford (CUT & ROUT)	Waverley (CUT & ROUT)	Clovelly (CUT & ROUT)	Portsea (CUT & ROUT)
Edge Moulds				
<b>EMO =</b> Square	EM3 = Large Bevel	<b>EM6</b> = Rom	an	EM9 = 3mm Pencil Round
EM1 = 6mm Pencil Round	EM4 = Step Pencil Rou	ind <b>EM7</b> = Sma	II Bevel	EM11 = Small Bevel (L+Ronly)
EM2 = Thumb Mould	EM5 = Step Bevel	EM8 = Soft	ine	EM12 = Small Chamfer





THERMOLAMINATED 18mm Oberon doors in Amaro Matt.

48,0000



W HI HE HEREE ----

In case of the local division of the local d

-----

# Style 5 detailed profile available in 21mm only, not available in Gloss



Allandale EM9




Briar EM9 (only)



Pokolbin EM9 (only)



Branxton EM9






# Style 4 detailed profile available in all colours and finishes, excluding Gloss







Woongarrah EM2



Oberon EM9





Patonga EM2

Jersey EM9




Dural EM9 (only)







Tamworth EM2



Casino EM9



Cammeray EM9



Manhattan EM9



Classic Square EM4



Country Square EM4



Farnborough EM4



Farmhouse EM4



Federation EM5




Berrima **EM9** 






Macquarie EM2






Berrilee EM9



# Style 3 sharp profile available in all colours and finishes



Valencia EM1



Chesterfield EMO

Christchurch EM2

Prague EM9



Colombo EM7



Carlton EM2



Broadway EM9



Amsterdam EM2






Lima EM2

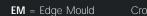






Tokyo **EM9** 






Leon EMO

Cambridge EM9

# Style 2 soft profile available in all colours and finishes




Mildura EM2

Not Available in Gloss.



Bathurst EM2




Bega EM1






Cleveland EM1




Not Available in Gloss.





Madrid EM1

**EM** = Edge Mould Cross section diagrams not drawn to scale.



Calcutta EM1


Teralba EM1


Not Available in Gloss.

Not Available in Gloss.



Mudgee EM1





Not Available in Gloss.

# Style 2 Soft Profile



Bronte EM9


Brussels EM2

Napoli EM6

Kunda EM1 (L + R only) R 3mm (Top + Bottom)

# CUT & ROUT only STYLE 4

# CUT & ROUT only STYLE 2 Recessed Handle






Hamilton EM5




Oceanic 7mm EM9

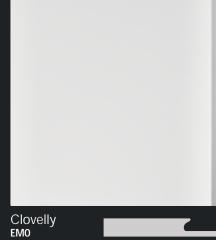


Brooklyn EM9



Sanda EM11 (L + R only) R 3mm (Top + Bottom)





Recessed Handle.

Portsea EMO

Kingsford **EMO** 

Recessed Handle. Design available in Portsea Left, Portsea Right, or Portsea.

Portsea Right shown.

Recessed Handle



#### **Return Panels**

Now available from polytec are Thermolaminated Return Panels. Featuring a seamless square front edge in either 18mm, 21mm, 36mm, or 42mm, the Return Panels are ideal for creating a contemporary quality look for your end panels.

The Return Panels can be co-ordinated to match or contrast your doors as they are available in all Thermolaminated colours and finishes.





#### Heat Deflectors

deflector strips are not used, warranty will be void.\*

#### **Recessed Rails**

deflector strips for use where such ovens are alongside with flowing horizontal lines, **polytec** offer a range of concealed to keep your kitchen tidy. Thermolaminated doors & panels. Please note that if heat recessed rails to match our Thermolaminated doors & panels. polytec also offer a range of recessed handle door styles, refer to page 101.

#### **Roller Shutters**

Flush mounted ovens are often not designed to deflect heat Minimalist and handle-free doors and drawers are the Roller Shutters provide handy storage for benchtop appliances. away from surrounding surfaces. polytec offer metal heat latest trends in kitchen design. To create a modern space The shutters can be easily accessed as required, or quickly



\*Please note that if heat deflector strips are not used, warranty will be void. When installing Thermolaminated vinyl doors above and around a range hood ensure the range hood is installed to comply with the Australian standards. At a minimum the range hood should match the dimensions of the cooktop.

#### Door Frames

polytec's Thermolaminated door frames will give your kitchen cabinetry an open, spacious feel and provide a unique showcase to display ornaments or kitchen accessories.

The addition of either square or arched colonial frames can provide a more traditional look to your kitchen design and add a point of difference.





#### Drawers

polytec manufactured drawer banks are available in a range of styles to suit the profile of your doors. For a traditional look choose individual drawers to enhance the crafted look of each panel. For the more contemporary integrated look choose a drawer bank style that matches the adjoining doors.

#### Shelving

ornaments and books to be rotated to show your personality design features. and evoke different moods and styles.

#### **Decorative Flutes**

polytec helps you integrate shelving units into your kitchen polytec Decorative Flutes are available in 7 different styles, in by providing Thermolaminated panels in matching colours. the entire Thermolaminated colour range and finishes. Add a Shelving is another way to re-style your kitchen, allowing touch of old world elegance with these timelessly traditional





# ALUMINIUM

# framed doors

**polytec** Aluminium doors create an elegant focal point to complement modern kitchen décor. Whether you are creating a completely new kitchen or introducing new features to an existing kitchen, Aluminium doors will add contemporary appeal for minimal additional cost. **polytec** Aluminium framed glass doors are available in subtle Satin Aluminium, striking Brushed Stainless finish, Polished Profile or the bold new Black Anodised finish.

With a selection of modern frames, **polytec**'s Aluminium doors create a unique addition to home design with the ability to match numerous styles. To add extra dimension to your kitchen choose from contemporary slimline to eye-catching wide frame, all inlaid with your choice of glass insert.

The Brushed Stainless finish is similar in colour to stainless steel appliances, giving a consistent look when creating your kitchen design. While the newest Black Anodised finish allows for a daring on-trend feature, especially when paired with modern 1mm framing.

Aluminium doors are designed to highlight and complement **polytec**'s range, including: Benchtops & Laminate, Thermolaminated doors & panels, Melamine doors & panels, and the Evolution range.

The **polytec** Aluminium range provides the ultimate blend of design functionality and visual appeal. All Aluminium doors are inserted with laminated safety glass for a long lasting finish and maximum scratch resistance. Offering greater durability, **polytec** Aluminium doors are exceptionally east to clean and maintain, and come with a 7 year warranty.


## SATIN ALUMINIUM frame



# POLISHED PROFILE frame



# BRUSHED GREY frame




2mm/55mm frame\*





## BLACK ANODISED frames



# GLASS inserts



\*Only available with Mirror, Starphire White, Starphire Black and Smokey Grey Mirror glass inserts.





# ALFRESCO


# range

**polytec**'s contemporary Alfresco range is designed to transform an outdoor cooking and casual dining space into a functional, practical and legitimate additional room. In essence the same quality cabinetry and aesthetic from the neighbouring indoor kitchen can be seamlessly carried through to the outdoors – extending the liveability and usability of all available spaces.

Alfresco doors are hardy and water resistant, the 1.5mm/55mm Aluminium frames can be selected in either the striking Brushed Stainless finish to coordinate with stainless steel appliances and barbecues, or the bold new Black Anodised finish. The 5mm Compact Laminate inserts are made from a high impact material that will stay in great shape for many years.

Compact Laminate is the ultimate in long lasting, low maintenance decorative panels for the most demanding, hard working environments. Totally impervious to water it has a beautiful appearance with outstanding stain and wear resistance and a distinctive black core. Offering the look of timber, but without the maintenance required to keep it looking it's best.

polytec's Alfresco range come with a 7 year warranty, giving you peace of mind.



Available finishes M = Matt Wm = Woodmatt


### ALFRESCO frames

2mm/55mm Brushed Grey frame

100% scale. 2mm/55mm Black Anodised frame

100% scale.

### 13mm COMPACT laminate



121



# COMMERCIAL

# range

**polytec**'s Commercial range comes in a variety of colours, thicknesses and sheet sizes specifically designed for commercial application. Our range of colours are available in Melamine, Laminate and Compact Laminate making it easy for you to choose the design features you are looking for. Choosing **polytec**'s Commercial colours and materials for today's working environments will give your design concept a fresh and unique look.


New to the Commercial range, due to popular demand, is the introduction of the Woodmatt range, combining the best of natural timber with technology advancements, the matt finished subtle woodgrain embossing - is designed to match perceptions of authentic timber veneer - in look, feel and warmth.

Woodmatt is available in laminate and pre-finished boards for use on any horizontal or vertical surface – joinery, walls and benchtops - where warmth, timber tones, durability, easy clean, scratch resistant qualities are desired.

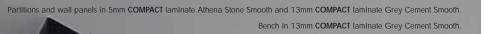
The **polytec** Commercial range will inspire unlimited design possibilities for any commercial environment.

# COMPACT laminate 13mm & 5mm Smooth range

polytec swatches and samples represent a small area of the overall colour structure. To view the large colour sample, visit www.polytec.com.au.



Darker colours will show superficial wear and tear more readily than lighter coloured surfaces and require more care and maintenance.







1

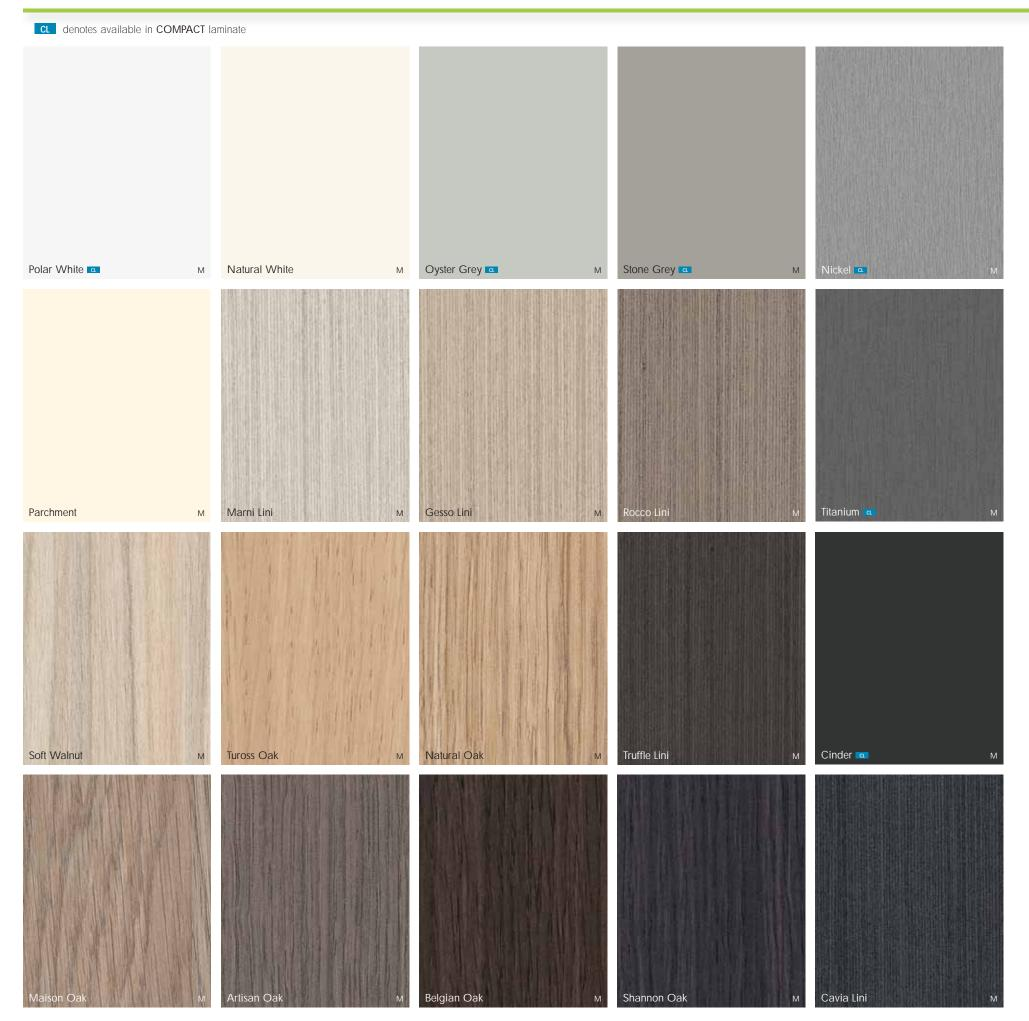


CL denotes available in COMPACT laminate



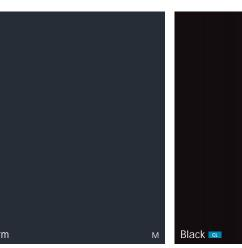



# COMMERCIAL board & laminate




Darker colours will show superficial wear and tear more readily than lighter coloured surfaces and require more care and maintenance.

polytec swatches and samples represent a small area of the overall colour structure. To view lhe large colour sample, visit www.polytec.com.au.













# ARCHITECTURAL

# range

**polytec**'s Architectural range of products equips architects, designers and product specifiers with an exclusive and groundbreaking catalogue of decorative panels to bring head-turning designs to fruition.

Inspired by industrial raw materials but without the constraints of weight or complex installation - the imi-beton range is aptly touted as 'concrete for the carpenter'. imi-beton is exclusive to **polytec** in Australia. **polytec**'s imi-beton MDF board is an aerated concrete finish on a 3mm MDF substrate that's available in two colours. imi-beton provides a true raw concrete appearance without the need for reinforcing steel, curing and casting. A lightweight alternative to concrete, imi-beton MDF board is suited to internal applications such as wall cladding, reception counters, retail shop front facades, trade fair construction design, hotel foyers and more.

**polytec**'s Chromaboard is a surface material noted for its colour throughout the MDF panel. Chromaboard is suited to routing and further embellishment using varnish, wax, or other finishes to create unique effects, without the need for sanding. Unsurprisingly, Chromaboard is specified for commercial and retail projects that aim to transcend the ordinary.









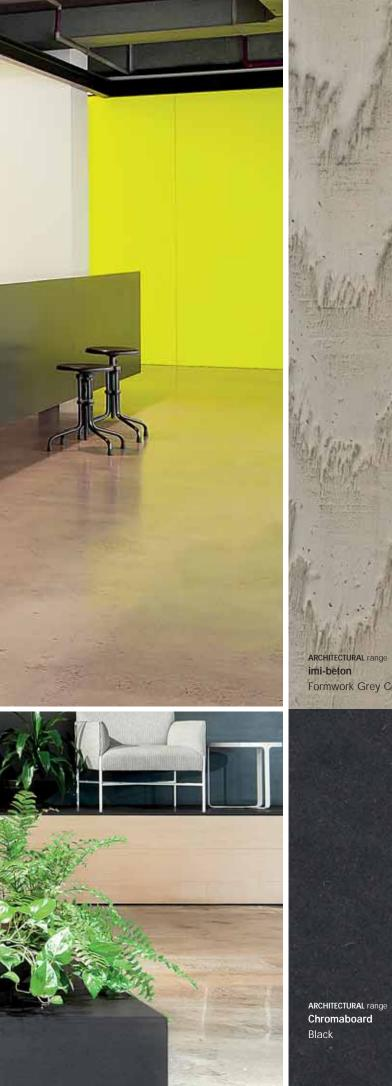



BR denotes available in imi-beton Board, RawLF denotes available in imi-beton Laminate Flex, Raw
















# thank you.

The colours and details shown in this brochure are to the highest standards in printing. However, they should only be used as an indication of actual product colour. To order your free colour sample visit www.polytec.com.au. polytec swatches and samples represent a small area of the overall colour structure, to view the large colour sample, visit www.polytec.com.au

The use of our current colour samples gives the colour and finish that a customer would expect to receive. **polytec** does not guarantee exact colour matches across product ranges due to colour variation in each product group.

Visit www.polytec.com.au for specific care and cleaning information. Darker colours will show superficial wear and tear more readily than lighter coloured surfaces and require more care and maintenance.

polytec would like to extend our sincerest gratitude to the following builders and businesses for their support in providing us with access to their displays and premises during the development of this brochure.

Agency One, APG Homes, Bardane Homes, Beaumonde Homes, Broadway Homes, Buildcraft, Champion Homes, Clarendon Homes, Dale Alcock Homes Domaine Homes, Eagle Homes, Fairhaven Homes, Fairmont Homes, Ferntree Homes, Gr8 Constructions, Handwerk, Hudson Homes, I Skip I Trip, Kurmond Homes, Latitude Apartments, Lifestyle Designer Homes, McDonald Jones Homes, Masterton, Mojo Homes, Ownit Homes, Rawson Homes, Ruiz Constructions, Stylecraft, Twenty20, and Webb & Brown-Neaves.



www.polytec.com.au

 kitchen:
 p 1300 300 547 f 1300 320 547

 e sales@polytec.com.au

 commercial:
 p 1300 440 400 f 1300 440 401

 e commercialsales@polytec.com.au

 wardrobe:
 p 1300 001 450 f 1300 440 401

 e wardrobesales@polytec.com.au

ISSUE: 04a 07.2019



**polytec** offer an express sample service. Visit www.**polytec**.com.au to order your free sample.